TRANSMIN	Conveyor Pro
----------	--------------

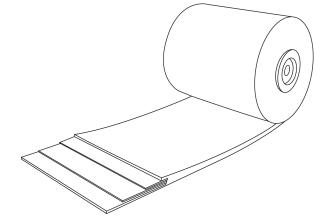
Name:	Company:	Site:	Email:
Phone:	Equip ID:		

ConveyorPro HEAT RESISTANT CONVEYOR BELT

Please complete this enquiry form so that your requirements can be fully evaluated.

Refer to Diagram Page 3

	Designation			
	Temperature interval			°C
	Humidity			%
Meterial Landlad	Max. lump size			mm
Material Handled	Lump size distribution			%
	Bulk density			kg/m³
	Chemically corrosive?	Yes	No	
	Oil?	Yes	No	
	Capacity			t/h
Mass Flow	Hrs per day operation			hrs
Wass Flow	days per year operation			days
	Belt speed			m/s
	LO			m
	L1			m
Pulley Center Distance	L2			m
Fulley Center Distance	L3			m
	L4			m
	L5			m
	Uphill	Downł	nill	
	Lift of section lengths:			
Lift Height	H1			m
	H2			m
	H3			m



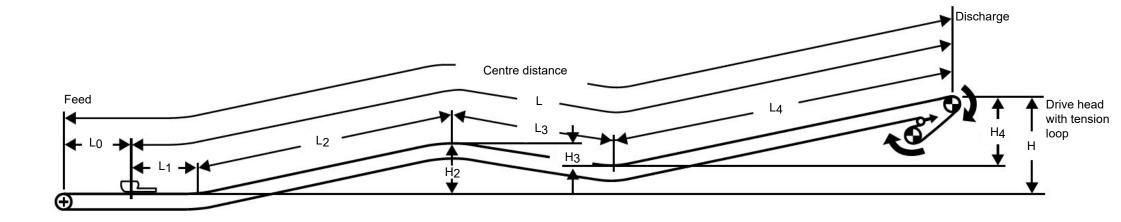
Proposed	Site	Visit
----------	------	-------


Special	Comments	6	 	



Lift Height	H4		m		Drive configuration (with or without frequency converter or hydraulic		
	H5		m		clutch)		
	H6		m		(Number of drives at head /		
Minimum Curve Radius	Horizontal		m		intermediate / tail)	Drive 1:	
	Vertical, convex		m				
	Vertical, concave		m		Specific output kW	Drive 2:	
Maximum Inclination	n in the Routing		0			Drive 3:	
Belt Width			mm		Starting / braking time		
Troughing angle in to	op strand, λ		o		Drive pulley - diameter		mm
	Idler spacing in top		m		Wrap angle head drive pulley		0
	strand			Motor Power Installed	Lagging type head drive pulley		
	Idler spacing in top strand		m	mataneu	Tail pulley - diameter		mm
1.11	Idler station type in top / bottom strand (1-, 2-, 3-,	Тор:	I		Wrap angle tail drive pulley		0
Idlers		Bottom:			Lagging type tail pulley		
	or 5-part) Idler diameter top strand	Dottom	mm		Snub pulley - diameter		mm
	Idler diameter bottom				Wrap angle snub pulley		٥
	strand		mm		Lagging type snub pulley		
Belt length			m		Take-up pulley - diameter		mm
Take Up Configuration	(automatic / rigid / gravity at head / tail)				Wrap angle take-up pulley		0
	Belt mass		kg/m		Lagging type take-up pulley		
	Belt type (EP / St etc)				Rotating masses (if known)		t
	Number of plys (EP belt)			Local Transport	Lmax x Hmax x Bmax		М
	Belt top cover thickness		mm	Limits for Belt Reels	Max. reel weight		Т
	Belt bottom cover		mm	Ambient Temperature Interval			°C
Belt Designation	thickness Belt total thickness				(impact wall, rock box, grizzly fingers, hood-spoon etc)		
	Rubber grade (M, W,		mm	Chute Type (Feeding	Drop Height		m
	DIN-K etc)				Transfer / repose angle		0
	Compliance standard (ISO, DIN etc)			Conditions)	Skirting length (assuming both sides)		m
	Splice type				Covered, underground or tripper		
	Splice type				Covered, underground or tripper		







T: 1300 127 091 | E: conveyorpro@transmin.com.au

www.transmin.com.au